FRO Series

Frothy Nozzle:

FRO Series Frothy Nozzle provides a frothy mix of air and water, giving the illusion of a high column of water.

Specification:


FRO Series Frothy Nozzle, stainless steel construction, works independently of the water level so that fluctuations in the water level do not affect the water pattern.

- Water Level Dependent No
- · Wind Resistance Good
- Sound Level Moderate
- Clogging Potential Low
- Splash Radius 1.5

Material: FRO-100 (stainless steel and ABS plastic), FRO-150 (stainless steel), FRO-200 (Brass)

Finish: Polished Stainless steel, or Brass



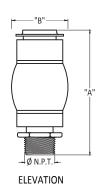


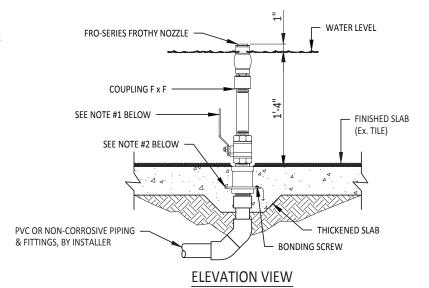
| Details | | | | | | | | | | | | | | | | |
|-----------------|-----|------------|-------|----------|--------------|----|-----|------|------|-----|------|-----|-----|-----|-----|-----|
| Model Number | NPT | Dimensions | | Feet | Spray Height | | | | | | | | | | | |
| | | Α | В | reet | 3 | 4 | 5 | 6 | 7 | 8 | 10 | 11 | 13 | 15 | 16 | 20 |
| FR0-100 | 1" | 5¼" | 23/8" | GPM | 21 | 23 | 26 | 28 | 30 | 32 | | | | | | |
| | | | | Head Ft. | 9 | 11 | 13 | 15 | 18 | 22 | | | | | | |
| FR0-150 | 1½" | 7" | 31/8" | GPM | 46 | 52 | 58 | 63 | 68 | 74 | 83 | 85 | 94 | 101 | 108 | 118 |
| | | | | Head Ft. | 6 | 8 | 9 | 11 | 13 | 16 | 19 | 22 | 26 | 29 | 32 | 39 |
| FR0-200 | 2" | 9½" | 4" | GPM | 86 | 96 | 107 | 119 | 130 | 134 | 152 | 164 | 173 | 185 | 187 | 214 |
| | | | | Head Ft. | 6.5 | 8 | 10 | 11.5 | 13.5 | 16 | 19.5 | 23 | 26 | 29 | 32 | 39 |

Highlighted sections indicate optimum performance

TECHNICAL NOTES:

- 1. BALL VALVE AS REQUIRED PER DESIGN FOR DISCHARGE FLOW CONTROL.
- 2. WATERSTOP FITTING REQUIRED FOR CONCRETE POUR. SIZE BASED ON PIPING AND NOZZLE SIZE. (SEE CATALOG ITEM: FWS-SERIES)
- TYPICAL WATER DEPTH SHOWN MAY VARY. CONTACT FOUNTAIN PEOPLE FOR SHALLOWER APPLICATIONS.
- 4. THIS NOZZLE IS WATER LEVEL INDEPENDENT.





2021-01



Fountain People, Inc.